IKD

FINAL DESIGN

02.08.2023

Your IKEA Mudroom Design

inspiredkitchendesign.com

Z

IKD

Hi! Lisa I'm Florence

As IKD's Design Coordinator, I'll be coordinating all aspects of your design with each of our individual designers.

And be your primary contact throughout our design process.





I'll be designing your mudroom! It's my responsibility to review your submittal information, measurements and Design Survey to create your IKEA mudroom design.

01

Elevation & Renderings

We use kitchen industry professional software to produce high-quality color **renderings.** You'll truly be able to see and understand your entire mudroom.

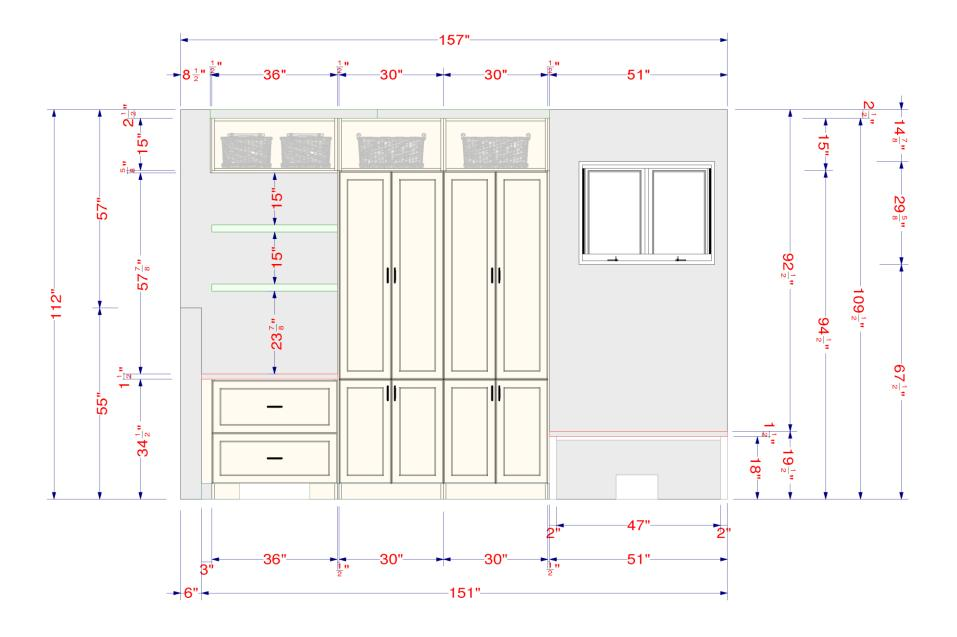
The **Elevations** are vertical views of your mudroom walls. It's the easiest and most detailed way to know the specifics for each cabinet along the wall. This allows you to review measurements and cabinet distribution.



All dimensions size designations given are subject to verification on job site and adjustment to fit job conditions.







02

Floor Plans

- Floor Plan
- Panel
- Countertop
- Numbered Floor Plan

These are schematic drawings of your mudroom with measurements as seen from above. You'll see the overall space layout. All walls, doors, windows and walkways are included.

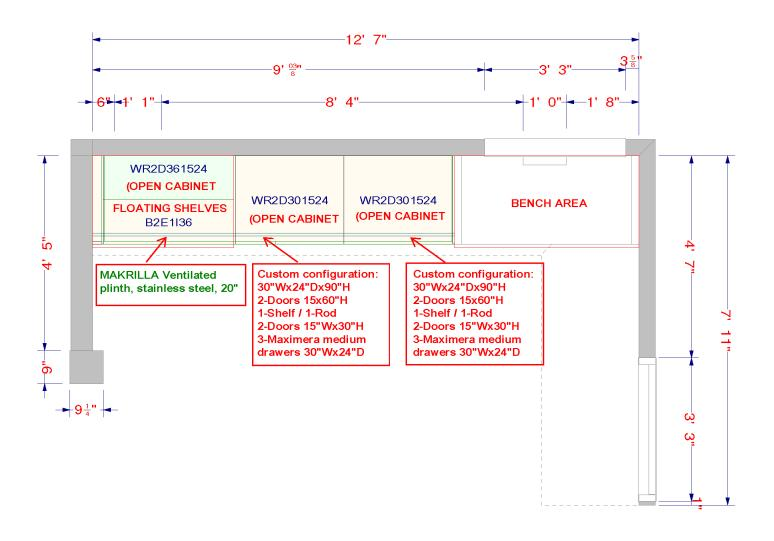


All dimensions size designations given are subject to verification on job site and adjustment to fit job conditions.

Top View



Floor Plan



Your Design:

Door Style:

AXSTAD, matt white

Cabinet Frame Finish: White

Drawers: Maximera

Ceiling Height: 112"

Wall Cabinet alignment: 109 1/2"

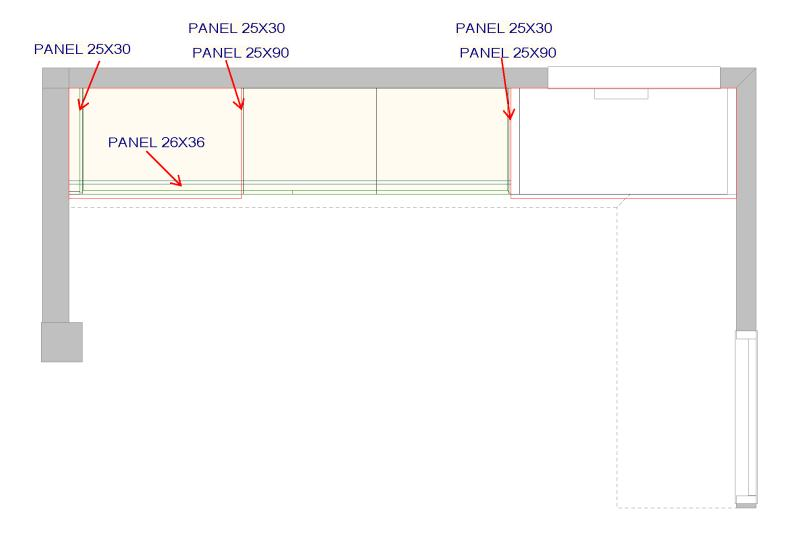
IKEA handles:

BAGGANÄS brass color 5 5/8"

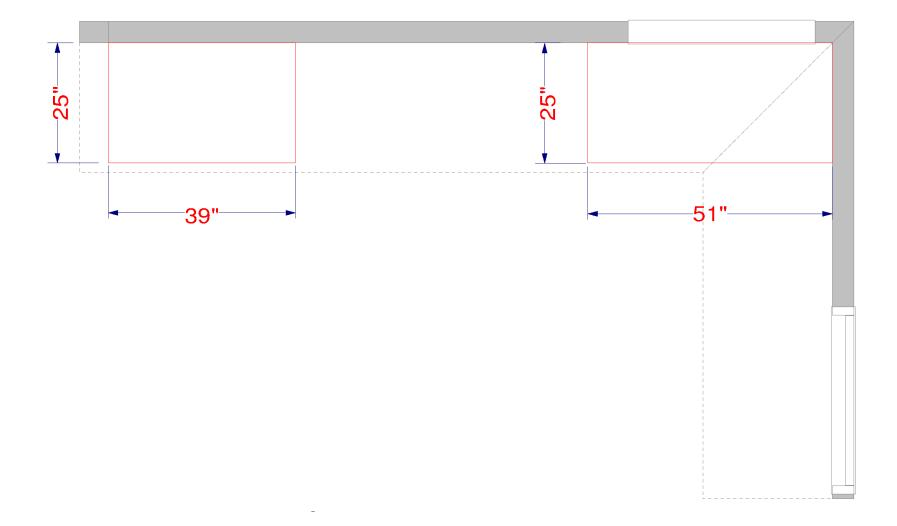
IKEA countertop:

KARLBY countertop, oak/veneer

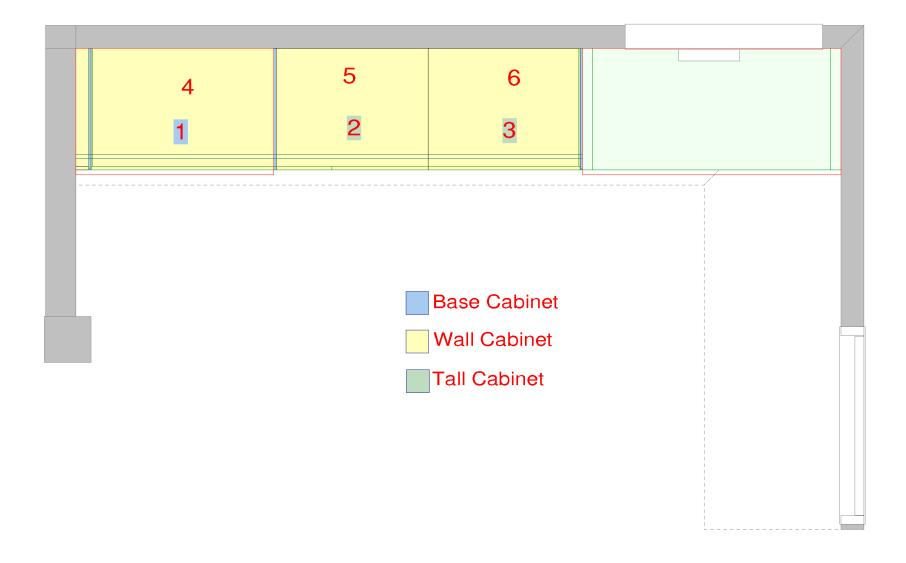
FP Panel



FP Countertop



FP Numbered



Thanks for designing with us:)

Questions? Contact us: florence@inspiredkitchendesign.com









